
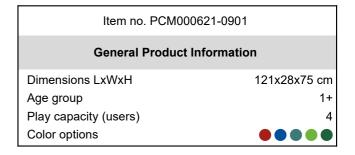

## **Play Panel 1 - Creative**

PCM000621









Wow! The children can't keep their hands off the Manipulative Play Panel. The variation of responsive play elements inspires exploration. The wide panel and the fact that all items on one side are connected to action on the other side support cause and effect understanding as well as cooperation and turn-taking in social play. The feedback to the child's actions is

important to logical thinking: The steering wheel moves another wheel. The play spheres with numbers move play shovels on the other side. The funnel turns up on one side, and down on the the other. This invites infants and children to run items or sand through, a favourite pastime which stimulates object permanence understanding that items and

persons don't cease to exist when out of sight. The shovels can be placed to catch and transport sand in creative play.

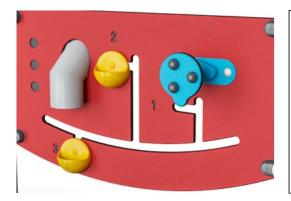




## **Play Panel 1 - Creative**

PCM000621

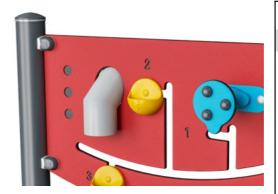




Panels of 19mm EcoCore™. EcoCore™ is a highly durable, eco friendly material, which is not only recyclable after use, but also consists of material produced from +95% recycled post consumer material from food packing waste.



Main posts with hot dip galvanized steel footing are available in different materials: Pressure impregnated pine wood posts. Pre-galvanized inside and outside with powder coated top finish steel posts. Lead free aluminum with color anodized top finish. Greenline TexMade posts of 95% post-consumer recycled PE and textile waste.



Play activities like the Funnel are made of injection moulded high quality nylon (PA6). PA6 has good wearing and impact strength and is UV stabilised.

| Item no. PCM000621-0901  |                     |  |
|--------------------------|---------------------|--|
| Installation Information |                     |  |
| Max. fall height         | 0 cm                |  |
| Safety surfacing area    | 11.1 m²             |  |
| Total installation time  | 3.6                 |  |
| Excavation volume        | 0.05 m³             |  |
| Concrete volume          | 0.00 m <sup>3</sup> |  |
| Footing depth (standard) | 85 cm               |  |
| Shipment weight          | 45 kg               |  |
| Anchoring options        |                     |  |



KOMPAN GreenLine versions are designed with ultimate environmentally friendly materials with lowest possible CO2e emission factor such as EcoCoreTM panels of +95% post consumer recycled ocean waste.



2 / 04/22/2024 Data is subject to change without prior notice.

## **Sustainability Data**

PCM000621





| Cradle to Gate A1-A3 | Total CO₂<br>emission | CO₂e/kg    | Recycled materials |
|----------------------|-----------------------|------------|--------------------|
|                      | kg CO₂e               | kg CO₂e/kg | %                  |
| PCM000621-0950       | 74.20                 | 2.06       | 69.10              |
| PCM000621-0901       | 82.80                 | 2.59       | 58.50              |

The overall framework applied for these factors is the Environmental Product Declaration (EPD), which quantifies "environmental information on the life cycle of a product and enable comparisons between products fulfilling the same function" (ISO, 2006). This follows the structure and applies a Life-Cycle Assessment approach to the entire Product stage from raw material through manufacturing (A1-A3))

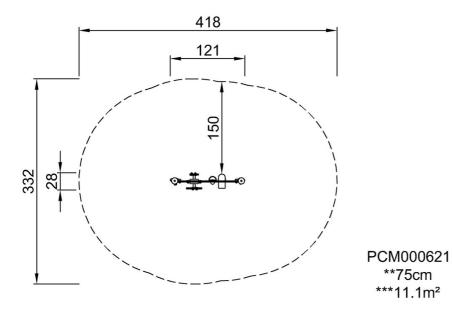
## **Play Panel 1 - Creative**

PCM000621



\* Max fall height | \*\* Total height | \*\*\* Safety surfacing area

\* Max fall height | \*\* Total height





Click to see TOP VIEW

Click to see SIDE VIEW