
NRO432





General Product Information

Dimensions LxWxH 2375x1480x1040 cm
Age group 6+
Play capacity (users) 80
Colour options





The exceptional Extra Large Tall Castle dazzles children with its medieval look and its impressive range of varied play spaces and activities. The numerous high-paced, multilevel play activities and the quieter ground level spaces greets all abilities and the whole family in play. The three sections excel in offering thrill and meeting spots on all levels. Swaying

hammocks, challenging climbs and fast egresses train children's agility, balance and coordination already in the first few floors of play. But the action-packed higher levels with wild tube slides attract children to climb on, via challenging internal net climbs. See-through cage climbers, slides and bridges add thrill on the way up. The children learn to cooperate,

turn-take and conquer initial fears. The reward is abilities and a wild slide ride back to the fun climbing journey starts on ground level.

**NRO432** 









### Sky tunnel

Physical: being up high in a transparent net develop the sense of space and balance, which is fundamental in navigating the world securely. Social-Emotional: children develop courage, self-confidence, consideration and turn-taking, all important life skills. Passing other children takes co-operation and teaches children turn-taking skills.









### Fireman's pole

Physical: coordination is supported when going down, as well as arm and core muscles. Landing strengthens bone density, which is built for life in early childhood. Social-Emotional: turn-taking and risk-taking.









## Long tube slide

Physical: sliding develops spatial awareness and the sense of balance. Social-Emotional: the height ensures extra speed and thrill. Empathy stimulated by turn-taking and consideration of others. Feeling of security when stopping on extra long slide mouth.



Draw bridge area

in entrance.



Physical: varied rope rails offer levelled

**Emotional:** the two rope rails support

cooperation, parallel play and positive

challenge of balance and spatial awareness

as well as arm, leg and core muscles. Social-

competition by offering varied difficulty levels





















Wobble bridge Physical: passing the swaying bridge steps develops the sense of balance, which is fundamental in navigating the world securely. Social-Emotional: passing others on the way supports consideration and turn-taking skills.

## Xylophone music panel

Social-Emotional: invites social interaction and co-creation for more children, on both sides. Cognitive: understanding of cause and effect when striking tubes and creating sound. Creative: the creation of different intensity and tonality stimulates creative skills.





Physical: supports cross coordination and leg, arm and hand strength. The hand-holds on top ease entry into platform. Social-Emotional: the inclination makes climbing feel secure, especially for younger children.



NRO432



300 cm

279.6 m<sup>2</sup>

 $0.00 \text{ m}^3$ 

 $0.00 \text{ m}^3$ 

120 cm

26,499 kg

In-ground

800.8 hours



All Organic Robinia products by KOMPAN are made of Robinia wood from sustainable European sources. On request it can be supplied as FSC® Certified (FSC® C004450).



The paint used for coloured components is water based environmental friendly with excellent UV resistance. The paint is in compliance with EN 71 Part 3.



The Robinia products are designed with a KOMPAN colour concept with a number of different standard colours. The wood can also be supplied as untreated or with brown painted with a pigment that maintains the wood colour.

## Warranty Information

Item no. NRO432-1222

Installation Information

Max. fall height

Safety surfacing area

Total installation time

Footing depth (standard)

Excavation volume

Concrete volume

Shipment weight

Anchoring options

Hot dip galvanised steel	Lifetime
Robinia wood	15 years
Ropes & nets	10 years
Spare parts guaranteed	10 years
Stainless steel slide	10 years



Ropes of UV-stabilized PES rope strands with inner steel cable reinforcement. The polyester yarn is made from +95% post-consumer materials and is inductively melted onto each strand.



Curved and straight stainless-steel tunnel slides are supported by multiple steel rods to a center steel post. The tunnel slides are designed with perfect curve and inclination for a playful ride.



The wire frame tunnel is made of hot dip galvanised high quality steel. Corocord 16mm ropes of UV-stabilized PES rope strands with inner steel cable reinforcement. The polyester yarn is made from +95% post-consumer materials and is inductively melted onto each strand. The ropes are highly wear-and vandalism-resistant and can be replaced at site if needed.



# **Sustainability Data**

NRO432





Cradle to Gate A1-A3	Total CO <sub>2</sub> emission	CO₂e/kg	Recycled materials
	kg CO₂e	kg CO₂e/kg	%
NRO432-1222	27,223.20	1.18	10.40

The overall framework applied for these factors is the Environmental Product Declaration (EPD), which quantifies "environmental information on the life cycle of a product and enable comparisons between products fulfilling the same function" (ISO, 2006). This follows the structure and applies a Life-Cycle Assessment approach to the entire Product stage from raw material through manufacturing (A1-A3))

### Kompan A/S

C.F. Tietgens Boulevard 32C DK-5220 Odense SØ Denmark



## Verification of CO<sub>2</sub> calculation of: Nature play



Data version no. 2023-10-05

The  $\mathrm{CO}_2$  calculation and data are in compliance with the principles of a carbon footprint impact according to the GHG protocol (Greenhouse Gas Protocol), Scope 3, cradle to gate related to all individual components in the product category: "Nature play" represented by item no.: NRO409-0621.

(Scope 3 emissions include emission sources in the upstream and downstream value chain).

Date: 30. October 2023 | Valid until: 30. October 2025 Verified by:

mais

Julie Marie Vejsgaard Larsen, LCA & EPD Consultant

Verification based on report: Validation of  $CO_2$  calculation of 9 categories of Kompan product line, version 1.0, prepared by: Bureau Veritas HSE, Denmark: Julie M. V. Larsen.

Publication date: 30. October 2023

By Bureau Veritas HSE
www.bureauveritas.dk
+45 7731 1000

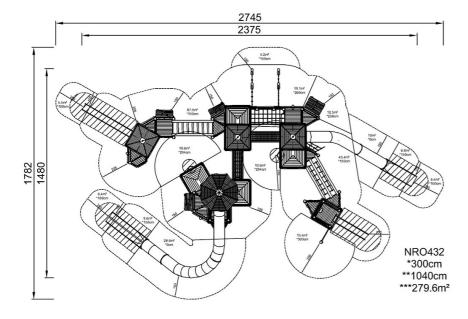


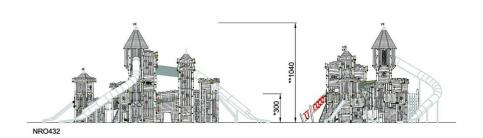




\* Max fall height | \*\* Total height | \*\*\* Safety surfacing area

\* Max fall height | \*\* Total height





Click to see TOP VIEW

Click to see SIDE VIEW