COR16102





Item no. COR161021-0904

General Product Information

Dimensions LxWxH 71'1"x46'7"x9'3"

Age group 5 - 12

Play capacity (users) 64

Color options





The amazing Boomerang has a varied netscape offering a wealth of play opportunities that will make older children want to play time and time again. The inclusive design and openended ground-level activities invite all users, including parents. The spacious upper net dips form valleys with varied climbing challenges above and below, all stimulating the child's

cross-coordination, balance, and spatial awareness.

The Boomerang offers thrilling play and benefits the child's ability to navigate spaces confidently, for instance, in crowds. The wide, sloping membrane adds a fun, bouncy glide, and climb experience that trains the sense of

balance and core muscles. Under the net, a forest of swaying ropes adds a new balance and climb experience. This is a fabulous meeting and seating place for large groups of children. (Design: Annabau)

COR16102









Climbing valley w. tight rope sides Physical: varied climbing up and down and balancing across tight ropes with vertical support ropes train balance, coordination and muscles intensely. Social-Emotional: cooperation and consideration when balancing and climbing with others. The parallel tight ropes and vertical net walls inspire positive competition.









Horizontal net area

Physical: cross coordination when crawling across. Social-Emotional: thrill when looking down from up high. Socializing with friends seated on the net.









Swaying rope area

Physical: agility, balance and crosscoordination when climbing from one seat to the next on the swaying ropes. Proprioception and muscles when climbing upwards on the rope. Social-Emotional: cooperation with friends, breaks with friends. Cognitive: spurs rules games such as the-ground-is-lava.







Membrane glide

Physical: sense of balance and space when gliding down, cross coordination and major muscle groups when climbing up the membrane. Social-Emotional: cooperation and consideration of others, turn-taking.







Vertical climbing funnel

Physical: develops cross coordination and trains major muscles when climbing up or down. Social-Emotional: socializing and friendly competition when climbing up and down with friends.

COR16102



In-ground



Corocord ropes with 19mm diameter or more are special 'Hercules' - type with galvanized sixstranded steel wires. Each strand is tightly wrapped with PES yarn, which is melted onto each individual strand. The ropes are highly wear-and vandalism-resistant and can be replaced at site if needed.



Corocord 'S' clamps are used as universal connections in Corocord products. 8mm stainless steel rods with rounded edges are pressed around the ropes with a special hydraulic press, making them the ideal connector: safe, durable and vandalism-proof, all while allowing the typical movement of rope play structures.



The steel surface of these bended steel pipes are wet painted with one basic layer and one top layer of lead free color material. The paint has excellent corrosion resistance and can be easily maintained.



Item no. COR161021-0904

Installation Information	
Max. fall height	9'3"
Safety surfacing area	2390ft ²
Total installation time	121.6
Excavation volume	31.17yd³
Concrete volume	16.89yd³
Footing depth (standard)	2'11"
Shipment weight	11245lbs

Warranty Information			
Aluminum clamps	10 Years		
Corocord Rope	10 Years		
Membrane	2 Years		
S-Clamps	10 Years		
Spare Parts Availability	10 Years		



Corocord membranes consist of friction-proof rubberized material of conveyor belt quality with excellent UV resistance. Tested and compliant with REACH requirements for PAH. Embedded is a four-layered armoring made of woven polyester. The armoring and the two surface layers result in a total thickness of 7.5 mm.



Fully colored EPDM rubber discs with smooth surface. The moulded EPDM surrounds a hot dip galvanized steel core that ensures both the stability of the discs and durable fixation to the rope.



The aluminium swages of the net are double conical with rounded ends and are as small as safety allows. The overall net design aims at keeping metal parts within the net to an absolute minimum, both in size and number, in order to provide the best possible rope climbing experience.

Elevated activities 0	Accessible elevated activities	Accessible ground level activities	Accessible ground level play types
Present	0	1	1
Required	0	1	1

ASTM F1487 compliant

Anchoring options

Sustainability Data

COR16102





Cradle to Gate A1-A3	Total CO ₂ CO ₂ e/kg		Recycled materials
	kg CO₂e	kg CO₂e/kg	%
COR161021-0904	13,936.10	2.76	47.00

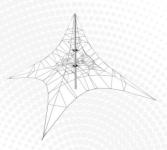
The overall framework applied for these factors is the Environmental Product Declaration (EPD), which quantifies "environmental information on the life cycle of a product and enable comparisons between products fulfilling the same function" (ISO, 2006). This follows the structure and applies a Life-Cycle Assessment approach to the entire Product stage from raw material through manufacturing (A1-A3))

Kompan A/S

C.F. Tietgens Boulevard 32C DK-5220 Odense SØ Denmark



Verification of CO₂ calculation of: Corocord



Data version no. 2023-10-05

The CO_2 calculation and data are in compliance with the principles of a carbon footprint impact according to the GHG protocol (Greenhouse Gas Protocol), Scope 3, cradle to gate related to all individual components in the product category: "Corocord" represented by item no.: $\mathrm{COR314011}$ -1101.

(Scope 3 emissions include emission sources in the upstream and downstream value chain).

Date: 30. October 2023 | Valid until: 30. October 2025 Verified by:

misi

Julie Marie Vejsgaard Larsen, LCA & EPD Consultant

Verification based on report: Validation of CO_2 calculation of 9 categories of Kompan product line, version 1.0, prepared by: Bureau Veritas HSE, Denmark: Julie M. V. Larsen.

Publication date: 30. October 2023

By Bureau Veritas HSE
www.bureauveritas.dk
+45 7731 1000

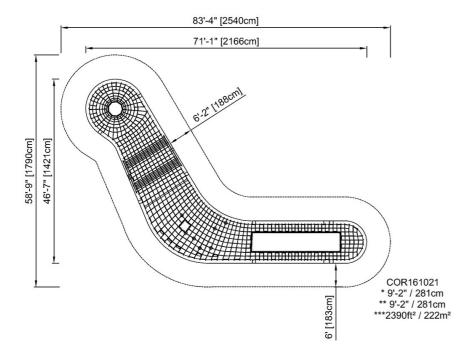


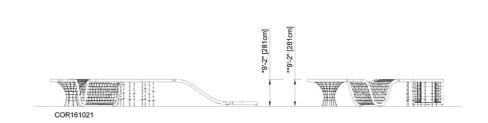
COR16102



* Max fall height | ** Total height | *** Safety surfacing area

* Max fall height | ** Total height





Click to see TOP VIEW

Click to see SIDE VIEW