## **Pullman Bench**

M242





Item no. M24270-3218P

### **General Product Information**

Dimensions LxWxH

131x72x93 cm

Age group

6m+

Play capacity (users)

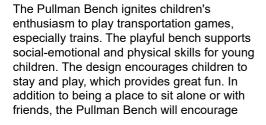
Colour options











imaginative play and make-believe. Sitting with friends supports social-emotional development and friendship skills. The imaginative theme play supports cognitive development and thinking skills. The windows enhance this by providing children with opportunities to play peek-a-boo and other games. Young children will also enjoy moving around the Pullman

bench and for younger children, pulling themselves up to stand will support physical skills.













#### Theme

Cognitive: suggests a theme and supports dramatic play, which stimulates language and communication skills.



#### Rench

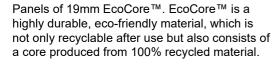
**Social-Emotional:** gathering, cooperating or taking a break from play - all train social skills.

## **Pullman Bench**

M242









The seating area is made of HPL with a thickness of 17.8 mm. KOMPAN HPL has high wearing strength to ensure longevity in all climates.

	Item no. M24270-3218P				
Installation Information					
	Max. fall height		35 cm		
	Safety surfacing area	1	3.8 m²		
	Total installation time		3.6		
	Excavation volume	0	.13 m³		
	Concrete volume	0	.00 m³		
	Footing depth (standard)	32 cm			
	Shipment weight	103 kg			
	Anchoring options	In-ground	~		
		Surface	~		
Warranty Information					
	EcoCore HDPE	Li	ifetime		
	HPL Seat	15 years			
	Spare Parts Guarantee	10	years		



# **Sustainability Data**







Cradle to Gate A1-A3	Total CO₂ emission	CO₂e/kg	Recycled materials
	kg CO₂e	kg CO₂e/kg	%
M24270-3218P	93.89	1.68	48.46

The overall framework applied for these factors is the Environmental Product Declaration (EPD), which quantifies "environmental information on the life cycle of a product and enable comparisons between products fulfilling the same function" (ISO, 2006). This follows the structure and applies a Life-Cycle Assessment approach to the entire Product stage from raw material through manufacturing (A1-A3))

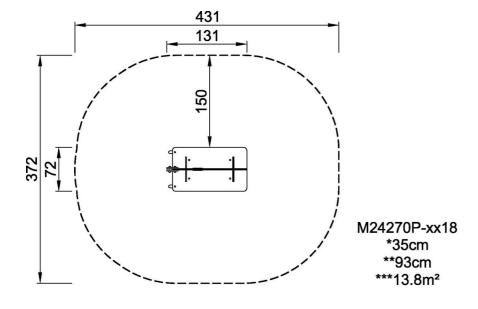
## **Pullman Bench**

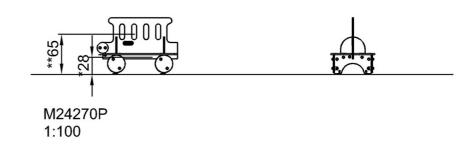




\* Max fall height | \*\* Total height | \*\*\* Safety surfacing area

\* Max fall height | \*\* Total height





Click to see TOP VIEW

Click to see SIDE VIEW