PCM211932





Item no. PCM211932-0950

General Product Information

Dimensions LxWxH 15'11"x26'0"x13'6" Age group 5 - 12

Play capacity (users)
Color options







WOW! The amount of play activities in the Double Tower appeals strongly to children, and will make them come back to play again and again. The graded play events offer rich physical and social play opportunities. The net bridge is an exciting challenge where children can balance and mildly sway their way over. This trains the senses of balance and space,

which are fundamental in confidently and securely mastering the body in the world. The banister bars are so much fun, and they build up an understanding of speed and distances that will be helpful in e.g. street traffic. Under the platforms, nice benches and a swaying hammock offer great meeting points. The score board additionally adds a possibility to

cooperate. All in all, a great climb, balance, slide, glide and meeting play unit.

PCM211932









Net bridge

Physical: children develop their balance, cross coordination and spatial awareness in the open net. Social-Emotional: interaction with children outside, socializing. Cooperation and consideration, e.g. when passing others.









Physical: coordination is supported when going down, as well as arm and core muscles. Landing strengthens bone density, which is built for life in childhood. Social-Emotional: turn-taking and risk-taking.





Physical: sliding develops spatial awareness

and a sense of balance. Furthermore, the core

muscles are trained when sitting upright going

down. Social-Emotional: empathy stimulated







Physical: coordination and sense of balance when swaying. Social-Emotional: meeting, pushing friends gently back and forth, turntaking. Cognitive: for toddlers cause and effect understanding.



Accessible stairway



Physical: climbing the accessible stairway is

for all and supports cross coordination as well

as arm and leg muscles. For young children,

developed. Social-Emotional: room for active

breaks and adult helpers. An inclusive space.

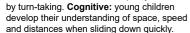
walking stairs and alternating feet is

Jacob's ladder

Physical: cross coordination and spatial awareness as well as upper body muscles when hanging with arms. This is especially important due to the sedentary lifestyles of today's children. Social-Emotional: turntaking and cooperation. Cognitive: logical thinking when going from 2nd to 3rd step, changing feet.



Social-Emotional: gathering, cooperating or taking a break from play all train social skills.



PCM211932



10 Years

10 Years



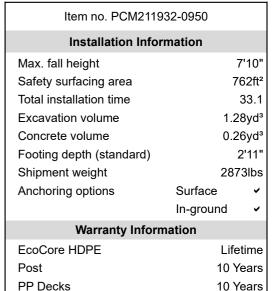
Panels of 19mm EcoCore™. EcoCore™ is a highly durable, eco friendly material, which is not only recyclable after use, but also consists of a core produced from 100% recycled material.



Main posts with hot-dip galvanized steel footing are available in different materials: Pressure impregnated pinewood posts. Pre-galvanized inside and outside with powder-coated top finish steel posts. Lead-free aluminum with color anodized top finish. Greenline TexMade posts of 100% post-consumer recycled PE and textile waste.

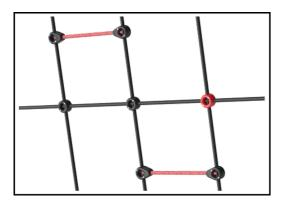


All decks are supported by uniquely designed low-carbon aluminum profiles with multiple attachment options. The grey-colored molded decks are made of 75% post-consumer ocean waste PP material with a non-skid pattern and texture surface.



Ropes & nets

Spare Parts Availability



Ropes are made of UV-stabilized PES rope strands with inner steel cable reinforcement. The polyester wrapping is inductively melted onto each strand to ensure excellent wear and tear resistance.



Wood version of FSC®-certified (FSC®C004450) pine wood with pressure impregnated base treatment and brown painted top finish. Vertical boards and top ends protected by a unique aluminum profile for high outdoor durability.



Shade sails of commercial 95 high density PE knitted specially for sunshade structures. The sails are treated with UV stabilizers to ensure a long lifetime. The sails are supported by a hot dip galvanized steel frame. Closed sail equipped with an easy take down system.

Elevated activities	Accessible elevated activities	Accessible ground level activities	Accessible ground level play types
Present			
Required			

Sustainability Data

PCM211932





Cradle to Gate A1-A3	Total CO ₂ emission	CO₂e/kg	Recycled materials
	kg CO₂e	kg CO₂e/kg	%
PCM211932-0950	1,400.31	1.44	75.45
PCM211932-0901	1,584.48	1.92	66.59

The overall framework applied for these factors is the Environmental Product Declaration (EPD), which quantifies "environmental information on the life cycle of a product and enable comparisons between products fulfilling the same function" (ISO, 2006). This follows the structure and applies a Life-Cycle Assessment approach to the entire Product stage from raw material through manufacturing (A1-A3))

Kompan A/S

C.F. Tietgens Boulevard 32C DK-5220 Odense SØ Denmark



Verification of CO₂ calculation of: Play systems



Data version no. 2023-10-05

The $\mathrm{CO_2}$ calculation and data are in compliance with the principles of a carbon footprint impact according to the GHG protocol (Greenhouse Gas Protocol), Scope 3, cradle to gate related to all individual components in the product category: "Play systems" represented by item no.: PCM200321-0950.

(Scope 3 emissions include emission sources in the upstream and downstream value chain).

Date: 30. October 2023 | Valid until: 30. October 2025 Verified by:

mais

Julie Marie Vejsgaard Larsen, LCA & EPD Consultant

Verification based on report: Validation of ${\rm CO_2}$ calculation of 9 categories of Kompan product line, version 1.0, prepared by: Bureau Veritas HSE, Denmark: Julie M. V. Larsen.

Publication date: 30. October 2023

By Bureau Veritas HSE
www.bureauveritas.dk
+45 7731 1000

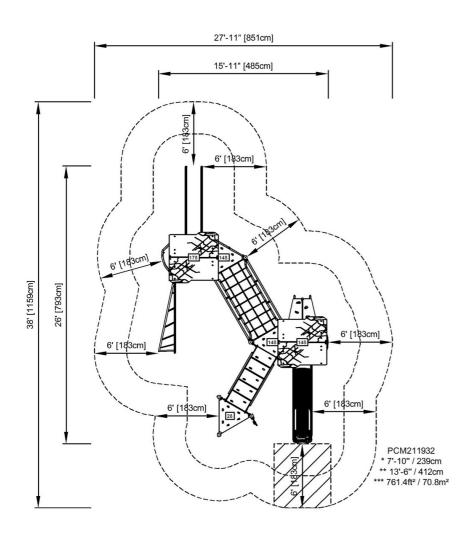


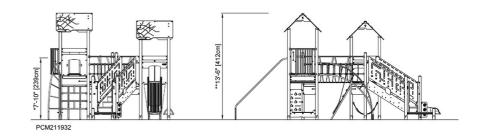
PCM211932



* Max fall height | ** Total height | *** Safety surfacing area

* Max fall height | ** Total height





Click to see TOP VIEW

Click to see SIDE VIEW