BASIC752





Item no. BASIC752-3418P

General Product Information

Dimensions LxWxH 152x142x147 cm
Age group 6m+
Play capacity (users) 8
Color options









With its child scale size the playhouse is a play motivator for the youngest. The open ends and walls widen the play space, making room for a lot of children playing from all sides. The table and benches provide a great meeting point for children, again and again. The high desks and the openings inside and outside inspire classic dramatic play, such as shop and home. Thus

the Playhouse invites and retains children's role play. Dramatic play is well-known to stimulate children's language skills and thinking skills, which are crucial in early childhood development of cognition. Themes such as house and shop, which young children recognise, set a frame for mimicking and elaborating on social interaction, training

children's understanding of the world. The dramatic play trains communication, language skills and social skills such as negotiation and empathy.





BASIC752









Window and counter holes Social-Emotional: invite sharing and cooperation on both sides. Cognitive: supports dramatic play and imagination, and stimulates language and communication skills in children.







Transparency Social-Emotional: the transparency makes possible cooperation and communication throughout, all important life-skills for children to learn.







Seating area with tables and benches Social-Emotional: gathering, sharing, chatting - all train social skills. Cognitive: suggests a theme and supports dramatic play, which stimulates language and communication skills.









High desk
Physical: crawl under and peep over, training
spatial awareness. Social-Emotional:
gathering, sharing, chatting - all train social
skills. Cognitive: suggests a theme and
supports dramatic play, which stimulates
language and communication skills.

BASIC752



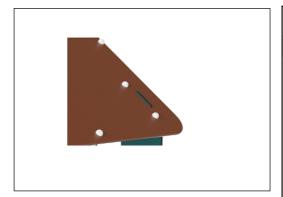
10 years



Panels of 19mm EcoCore™. EcoCore™ is a highly durable, eco friendly material, which is not only recyclable after use, but also consists of material produced from +95% recycled post consumer material from food packing waste.



The floor is made of 21,5mm thick plywood made from alder and pine wood. Both sides are covered by 2 layers of phenolic film with anti slip net pattern. All cutting edges are sealed with paint to ensure long lifetime



The roof is made of 16mm thick plywood made from alder and pine wood. Both sides are covered by 2 layers of phenolic film with anti slip net pattern. All cutting edges are sealed with paint to ensure long lifetime

Item no. BASIC752-3418P			
Installation Information			
Max. fall height		38 cm	
Safety surfacing area	1	8.0 m²	
Total installation time		6.7	
Excavation volume	0	.12 m³	
Concrete volume	0	.00 m³	
Footing depth (standard)	60 cm		
Shipment weight	•	190 kg	
Anchoring options	In-ground	•	
	Surface	•	
Warranty Information			
EcoCore HDPE	Lifetime		
Plywood	5 years		



KOMPAN GreenLine versions are designed with ultimate environmentally friendly materials with lowest possible CO2e emission factor such as EcoCoreTM panels of +95% post consumer recycled ocean waste.



Spare parts guaranteed

Sustainability Data

BASIC752





C.F. Tietgens Boulevard 32C DK-5220 Odense SØ Denmark



Verification of CO₂ calculation of: Themed play systems



Data version no. 2023-10-05

The CO_2 calculation and data are in compliance with the principles of a carbon footprint impact according to the GHG protocol (Greenhouse Gas Protocol), Scope 3, cradle to gate related to all individual components in the product category: "Themed play systems" represented by item no.: MSC641100-3717P.

(Scope 3 emissions include emission sources in the upstream and downstream value chain).

Date: 30. October 2023 | Valid until: 30. October 2025 Verified by:



Julie Marie Vejsgaard Larsen, LCA & EPD Consultant

Verification based on report: Validation of ${\rm CO_2}$ calculation of 9 categories of Kompan product line, version 1.0, prepared by: Bureau Veritas HSE, Denmark: Julie M. V. Larsen.

Publication date: 30. October 2023





Cradle to Gate A1-A3	Total CO₂ emission	CO₂e/kg	Recycled materials
	kg CO₂e	kg CO₂e/kg	%
BASIC752-3418P	120.22	0.87	55.85

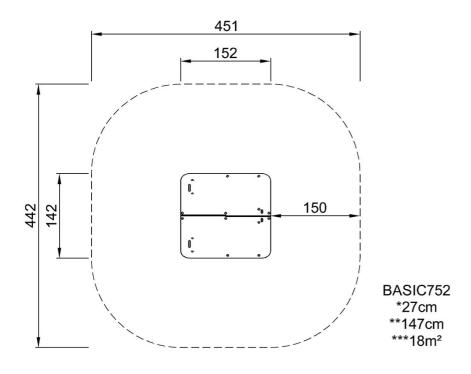
The overall framework applied for these factors is the Environmental Product Declaration (EPD), which quantifies "environmental information on the life cycle of a product and enable comparisons between products fulfilling the same function" (ISO, 2006). This follows the structure and applies a Life-Cycle Assessment approach to the entire Product stage from raw material through manufacturing (A1-A3))

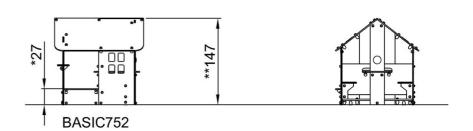
BASIC752



* Max fall height | ** Total height | *** Safety surfacing area

* Max fall height | ** Total height





Click to see TOP VIEW

Click to see SIDE VIEW