MSC542103





Item no. MSC542103-3417P

General Product Information

Dimensions LxWxH 296x222x170 cm

Age group 6m - 4

Play capacity (users)
Colour options



Amazing! The lovely Home, Garden & Auto play combination sets the stage for endless hours of dramatic play, social play and not least play explorations. The thrill in almost getting lost in the different corners is immense for toddlers. The richness of tactile detail supports explorative play and adds to the play duration. The spaces under the box bench, in the garden

and house space, offer graduated play. This makes it possible for all to find something to play, and it adds to play duration. The transparency of the unit allows children to play from the outside. It is encourages with many tactile activities that support cooperative play and social development. The manipulatives train cause-and-effect understanding, too, sti-

mulating logical thinking. The homely the-mes inspire stories and dramatic play, which supports language development.



MSC542103













sides, encouraging cooperation. Cognitive: cause and effect understanding. Creative: leave a mark and place the spheres at different positions.









Desk with sieve

Social-Emotional: children can gather and store materials, cooperate and take a break together. Creative: sand can be shifted through the sieve, for understanding of cause and effect and object permanence.



communication skills.







Flap door Physical: tactile stimulation from leaning the body through rubber doors. Cognitive: suggests a theme and supports dramatic play, which stimulates language and





Crawl-through hole with curtains

crawling through, developing cross

coordination, proprioception and spatial

Physical: the hole allows for climbing and

awareness. Social-Emotional: cooperation

and turn-taking when playing with friends on

the other side. Cognitive: understanding of

without being gone forever - a thrilling insight.

object permanence: things can disappear









Social-Emotional: gathering, cooperating or taking a break from play - all train social skills.



Broad table platform



Physical: cross coordination and spatial

This trains secure navigation of space.

and socializing. Cognitive: dark green

awareness when crawling over and under.

Social-Emotional: space for meeting, resting

horizontal panel and the sand colored vertical

panels support the understanding of space.











Physical: crawling trough the possible openings trains spatial awareness. Social-Emotional: the enclosed space invites social play for two or three children.



MSC542103

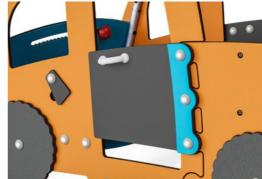




Panels of 19mm EcoCore™. EcoCore™ is a highly durable, eco friendly material, which is not only recyclable after use, but also consists of material produced from +95% recycled post consumer material from food packing waste.



The steel surfaces are hot dip galvanised inside and outside with lead free zinc. The galvanisation has excellent corrosion resistance in outside environments and requires low maintenance.

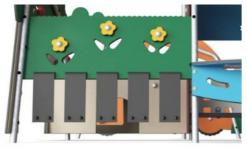


Corocord membranes consist of friction-proof rubberized material of conveyor belt quality with excellent UV resistance. Tested and compliant with REACH requirements for PAH. Embedded is a four-layered armouring made of woven polyester. The armouring and the two surface layers result in a total thickness of 7.5 mm.



Installation Information Max. fall height 45 cm Safety surfacing area 34.7 m² Total installation time 14.3 Excavation volume 0.46 m³ Concrete volume 0.00 m^3 Footing depth (standard) 60 cm Shipment weight 309 kg Anchoring options In-ground Surface **Warranty Information** EcoCore HDPE Lifetime Hot dip galvanised steel Lifetime Membrane 2 years Movable parts 2 years Spare parts guaranteed 10 years

Item no. MSC542103-3417P



Straps are made of soft and bendable woven bands. Base material of straps is PP which has good wearing and impact resistance.



Sand strainer is made of high-quality stainless steel to ensure durability of the product.



Play spheres are made of PP. PP has good wearing and impact resistance.

Elevated activities 0	Accessible elevated activities	Accessible ground level activities	Accessible ground level play types
Present	0	1	1
Required	0	1	1



Sustainability Data

MSC542103





Cradle to Gate A1-A3	Total CO ₂ emission	CO₂e/kg	Recycled materials
	kg CO₂e	kg CO₂e/kg	%
MSC542103-3417P	323.31	1.38	80.96

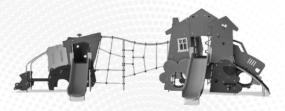
The overall framework applied for these factors is the Environmental Product Declaration (EPD), which quantifies "environmental information on the life cycle of a product and enable comparisons between products fulfilling the same function" (ISO, 2006). This follows the structure and applies a Life-Cycle Assessment approach to the entire Product stage from raw material through manufacturing (A1-A3))

Kompan A/S

C.F. Tietgens Boulevard 32C DK-5220 Odense SØ Denmark



Verification of CO₂ calculation of: Themed play systems



Data version no. 2023-10-05

The CO_2 calculation and data are in compliance with the principles of a carbon footprint impact according to the GHG protocol (Greenhouse Gas Protocol), Scope 3, cradle to gate related to all individual components in the product category: "Themed play systems" represented by item no.: MSC641100-3717P.

(Scope 3 emissions include emission sources in the upstream and downstream value chain).

Date: 30. October 2023 | Valid until: 30. October 2025 Verified by:

misi

Julie Marie Vejsgaard Larsen, LCA & EPD Consultant

Verification based on report: Validation of ${\rm CO_2}$ calculation of 9 categories of Kompan product line, version 1.0, prepared by: Bureau Veritas HSE, Denmark: Julie M. V. Larsen.

Publication date: 30. October 2023

By Bureau Veritas HSE
www.bureauveritas.dk
+45 7731 1000

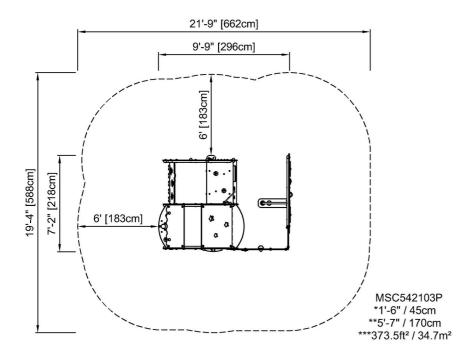


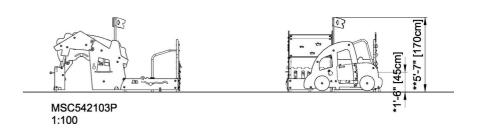
MSC542103



* Max fall height | ** Total height | *** Safety surfacing area

* Max fall height | ** Total height





Click to see TOP VIEW

Click to see SIDE VIEW