PCT111031






Item no. PCT111031-0901

General Product Information

Dimensions LxWxH 27'1"x37'8"x21'4"

Age group 5 - 12 Play capacity (users) 36

Play capacity (users) 36
Color options





WOW! The Ocean Giant L's sky-high climbslide-meet equipment wildly attracts children. The Giant has a unique variety of speedy sliding, gentle swaying and challenging climbing activities. All these are in a see through tower, promoting thrill and social interaction. This ensures vigorous play, over and over. The slides are the main attractions. and the open and closed slides offer a thrilling ride. This is tons of fun and also stimulates social-emotional skills, such as self-regulation and empathy. The varied climbing activities add options for all. The speedy stairs train cardio. The tower net and steep steps train cross-coordination, muscles, and the sense of space. Play shells, talking tube, hammock, and tic-tac-

toe create an inviting ground level space for meeting and socializing, with rich opportunities for all to participate and make friends in play.

PCT111031











#### Tower net

Physical: the children have quick access up the horizontal rungs, and a slower climb up the sloping rungs. The net can be climbed from both sides, levelling the challenge of accessing the platform. Cross coordination and sense of space is supported, as well as arm and leg muscles. Social-Emotional: the two-sided net allows for social interaction. The size invites socializing. Cognitive: logical thinking when planning how to best enter the platform from the net.









#### Play shell

**Physical:** the swaying movement stimulates the sense of balance, necessary to sit still on a chair. Social-Emotional: meeting, taking a break and turn-taking are supported, skills necessary to learn how to avoid conflicts.



#### **Banister bars**

Physical: coordination is supported when going down, as well as arm and core muscles. Landing strengthens bone density, which is built for life in childhood. Social-Emotional: turn-taking and risk-taking.





















#### Long tube slide

Physical: sliding develops spatial awareness and the sense of balance. Social-Emotional: the height ensures extra speed and thrill. Empathy stimulated by turn-taking and consideration of others. Feeling of security when stopping on extra long slide mouth.



Social-Emotional: stimulates communication and turn-taking skills. Cognitive: support rules understanding, strategic thinking. Creative: leaving marks when tumblers are left in new positions.

#### Large hammock

Physical: sense of balance when swaying, body pressure when lying. Support users lying or seated. Social-Emotional: meeting, pushing friends gently back and forth, turntaking.

PCT111031



10 Years

Lifetime



Panels of 19mm EcoCore™. EcoCore™ is a highly durable, eco friendly material, which is not only recyclable after use, but also consists of a core produced from 100% recycled material.



All decks are supported by uniquely designed low-carbon aluminum profiles with multiple attachment options. The grey-colored molded decks are made of 75% post-consumer ocean waste PP material with a non-skid pattern and texture surface.



The main posts have an alloy with improved tensile and yield strength to ensure superior structural integrity of the high towers. The posts has hot dip galvanized base and powder coated top finish which ensure long lifetime.



**Installation Information** Max. fall height 9'4" Safety surfacing area 1171ft<sup>2</sup> Total installation time 140.0 Excavation volume 17.23yd3 7.68yd3 Concrete volume Footing depth (standard) 2'11' Shipment weight 5602lbs In-ground Anchoring options Surface **Warranty Information** FcoCore HDPF Lifetime PP Decks 10 Years 10 Years Ropes & nets

Item no. PCT111031-0901



High-quality polycarbonate with a thickness of 15mm. The graphic prints are added by a unique multi-layer print process where the inner layer is the image and outer transparent layer functions as protection. Both PC panel and the water-based lacquer are UV stabilized to prevent fading.



Fully welded steel frame with 45° cross welded steel grid of round steel pins with a diameter of 4mm. The airflow panel contributes to the overall structural integrity of the GIANT towers.



Curved and straight tunnel slide of either PE or stainless-steel material and supported by muliple steel rods to a center steel post. The tunnel slides are designed with perfect curve and inclination for a playful ride.

Elevated activities 11	Accessible elevated activities	Accessible ground level activities	Accessible ground level play types
Present	8	4	3
Required	6	4	3

**ASTM** F1487 compliant

Spare Parts Availability

Steel post HDG

**Sustainability Data** 

PCT111031





Cradle to Gate A1-A3	Total CO <sub>2</sub> emission	CO₂e/kg	Recycled materials
	kg CO₂e	kg CO₂e/kg	%
PCT111031-0901	5,865.30	2.71	57.42

The overall framework applied for these factors is the Environmental Product Declaration (EPD), which quantifies "environmental information on the life cycle of a product and enable comparisons between products fulfilling the same function" (ISO, 2006). This follows the structure and applies a Life-Cycle Assessment approach to the entire Product stage from raw material through manufacturing (A1-A3))

#### Kompan A/S

C.F. Tietgens Boulevard 32C DK-5220 Odense SØ Denmark



### Verification of CO<sub>2</sub> calculation of: Play systems



Data version no. 2023-10-05

The  $\mathrm{CO_2}$  calculation and data are in compliance with the principles of a carbon footprint impact according to the GHG protocol (Greenhouse Gas Protocol), Scope 3, cradle to gate related to all individual components in the product category: "Play systems" represented by item no.: PCM200321-0950.

(Scope 3 emissions include emission sources in the upstream and downstream value chain).

Date: 30. October 2023 | Valid until: 30. October 2025 Verified by:

mode

Julie Marie Vejsgaard Larsen, LCA & EPD Consultant

Verification based on report: Validation of  ${\rm CO_2}$  calculation of 9 categories of Kompan product line, version 1.0, prepared by: Bureau Veritas HSE, Denmark: Julie M. V. Larsen.

Publication date: 30. October 2023

By Bureau Veritas HSE
www.bureauveritas.dk
+45 7731 1000

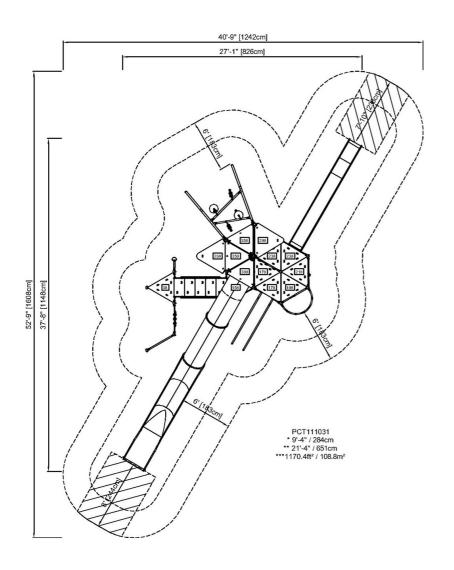


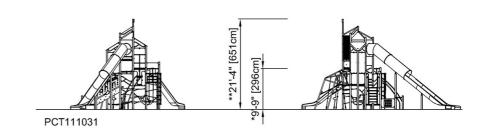
PCT111031



\* Max fall height | \*\* Total height | \*\*\* Safety surfacing area

\* Max fall height | \*\* Total height





Click to see TOP VIEW

Click to see SIDE VIEW